DEPARTMENT: CONSERVATIVE DENTISTRY AND ENDODONTICS

Equipments

PG

S.No.	NAME	SPECIFICATION	Quan	tity	Availability
1.	Dental Chairs and Units	Electrically operated with shadowless lamp, spittoon, 3 way syringe, instrument tray and metorized suction, micromotor, airotor attachment with hand pieces	One chair of post-gradua and two chair for the f	te student rs with unit aculty	19
			1 Unit	2 Units	
2.	ENDOSONIC HANDPIECES – Micro endosonic Tips, retro treatment		2	3	3
3.	Mechanised rotary instruments including hand pieces (speed and torque control) and hand instruments various systems		3	6	6
4.	Rubber dam kit		1 per chair	1 per	Availab ¹ /
5.	Autoclaves for bulk instrument sterilization vacuum (Front loading)		2	3	3
6.	Autoclaves for hand piece sterilization		11	1 1	1
6. 7. 8.	Apex locators one for every two chairs		2	4	4
	Pulp tester		2	4	4
9	Equipments for injectable thermoplasticized gutta percha	i	1	2	2
10.	Operating microscopes 3 step or 5 step magnification		1	1	1
11.	Surgical endo kits (Microsurgery)		2	2	2
12.	Set of hand instruments (specifications required)		1	2	2
13.	Sterilizer trays for autoclave	· · · · · · · · · · · · · · · · · · ·	4	4	4
14	Ultrasonic cleaner capacity 3.5 lts	1	11	1 1	_ 1
15.	Variable Intensity polymerization equipments - VLC unit	Desirable	1	1	2
16.	Conventional VLC units one for every two chairs		2	4	11
17.	Needle destroyer	-	2	2	5
18.	Magnifying loupes one in students and one for faculty		1	2	4
19.	LCD projector		1	1	1
20.	Composite kits with different shades and pointhing kits		2	4	4
21.	Ceromic finishing kits, metal finishing kits	In ceramic labs	2	3	3
22.	Amalgam finishing kits		2	3 "	3

Principal
Rishiraj College of Dental Sciences &
Research Centre, Gandhi Nagar, Bhippal

	RVG with x-ray machine developing kit	1	1	
	Chair side micro abrasion	1	1 1	
24.		1	1 1	_ 1
2 <u>5.</u> 26.	Bleaching unit	1	1	1
26	Instrument retrieval kits	1	1	4
27.	Computer with internet connection with			
	attache i printer and scanner	† 1	1 1	1
28.	Refrig for		 	
29.	Equipments for custing procedures	4	 	1
30.	Equipments for ceramics including	1	'	,
.	inductic casting machines/ burnout			
	prehea furnaces! wax elimination		1	
	furna	·		
31.	Lab n motor/ metal granders / sand	1		
J I.	blas dishing the Cator		į į	
	egu .c.ta investment			
	- 1			
	Easer († Grably hard assue)	1	1	
32.	Laser (1 abily ridio and arthretable	1	2	
33 .	Face low with perm adjustable			

Rishiral College of Dental Sciences & Research Centre Gandhi Nagar, Bhopal

Principal
Rishiraj College el IVental Sciences &
Research Centre, Gendhi Nagar, Bhopal

DEPARTMENT: CONSERVATIVE DENTISTRY AND ENDODONTICS

NAME	SPECIFICATIONS	Required	Available
Dental Chairs and	As per specification	34	34
Units }			
Rubber dam kits		6	6
Restorative	,	10	10
instruments kits			
R.C.T. instrument		10	10
kits			
Autoclaves	Having wet and dry cycle, which can	3	3
	achieve 135°C with		ļ
	minimum capacity of		
	20 liters		
Ultrasonic cleaner	Minimum capacity 13	2	2
	liters with mesh bucket		<u> </u>
Needle burner		4	4
with syringe cutter			
Amalgamator	With Autoclave	3	3
U	proportion, Autoclave		
	dispenser		
Pulp Tester-Digital		4	4
Apex Locator		2	2
Glass bead		6	6
sterilizers			
Plaster dispensers		2 .	2
Vibrator		2	2
Intra-oral X-ray Unit	Proper radiation safety	1	1
Automatic		1	1
Developer			
Radiovisiography	RVG with Computer	1	1
Endo motor	With torque control Hps	3	3
Bleaching unit		1	1
Magnification		2	2
loops			
Injectable gutta		3	3
percha			<u> </u>
Diagnostic Kits	Mouth mirror, dental	50 sets	50 sets
Ü	probe, college tweezers	minimum	
CAD CAM		1(Optional)	

•

Principal
Rishiraj Lollege of Dental Scien
Research Centre. Gandhi Nagar.

			· · · · · · · · · · · · · · · · · · ·	
PHANTOM LAB	Phantom Table fitted with	60	60	
TIME TO ME DILL			1 }	į
UNIT	Halogen Operating Light			
O I I I				1
	Phantom Head body type		į l	:
			; ·	1
	neck joint for all the			

PRINCIPAL
Rishtraj Collegy of Dentel Science &
Postate & Conter Gandhinagar, Bhopal

'	movement, TMJ	
	movement. Modular with	[
	Air rotor, Micro motor	
	with contra angle Hps, 3-	
	way syringe, jaw with	
* .	ivorine teeth, preferably	
•	soft gingival, dental	
	operator's stool (not to	
	use extracted or cadaver	
	teeth).	

CLINICAL LABORATORY

Plaster Dispenser	One each for plaster and stone plaster	2	2
Model Trimmer	Carborandum disc	1	1
	Diamond disc	1	1
Lathe	Heavy Duty	2	2
Lab Micromotor	With heavy duty handpiece	3	3
Ultrasonic cleaner	Minimum capacity 5 liters	1	1
Spindle Grinder		1	1
Vibrator		2	2
Burnout furnace		1	1
Porcelain furnace		1	1
Sandblasting Machine		1	1
Lab Airrotor		1	1
Pindex System		1	1
Circular saw		1	1
Vacuum mixer		1	1
Pneumatic chisel		1	1
Casting machine	Motor cast/induction casting preferred	1	1
Ceramic Unit		1	1

Richiral Cyliege of Dentel Science & Part of Center Gandhippyor Blue it

Principal
Rishiral College of Dental Sciences &
Research Centre, Gendini Nagar, Bhopal

DEPARTMENT: Paediatric and Preventive Dentistry

List of UG equipments

Name	Specification	QTY	Qty
· .	_	req	avl
Dental Chairs and Units	Electrically operated, Spittoon attachment,	20	20
	Halogen Light with 2 intensity, high power	. ,	
	motorized evacuation system, Air rotor with	, .	
	miniature, Airrotor HPS, Micro motor with		
	miniature contrangle Hand piece, 3 way		
	syringe, ultrasonic sealer with 3 tips, Light		
	cure unit i.ED based heat free, X-ray viewer,		•
	instrument tray Dental Operator's stool with		-
	height adjustment (Pedo chair preferred)	·	
Autoclaves	Having wet and dry cycle, which can achieve	2	2
	135°C with minimum capacity of 20 liters.		
Ultrasonic cleaner	Minimum capacity 13 liters with mesh	. 2	2
	bucket with digital timer		
Needle Burner with syringe cutter		3	3
Amalgamator		1	1
Pulp Tester-Digital		1	1
Rubber dam kit for pedo		5	5
Apex locator		1	1
Endo motor	With torque control HPs	1 .	1
Injectable gutta percha condensation		1	1.
Radiovisiography	Digital intra X-ray system with pedo sensor	. 1	1
	and software	<u> </u>	
Intra Oral Camera	With high resolution	1	1
Scaling instruments		10	10
Restorative instruments		10	10
Extraction forceps		10	10
Intra-oral X-ray		<u>1</u>	1
Automatic Developer		1	1
Computer	Minimum Pentium IV	1.	1
PEDO LAB			
Plaster dispenser	One each for plaster and stone plaster	2	2
Model Trimmer	With diamond disc	1 .	,1
Model Trimer	Double disc one diamond and one carborandum disc	1	1
Welder with soldering		1	1
attachments			<u> </u>
Vibrator		2	2
Lab micro motor	Heavy duty with Hps	3	3
Dental Lathe		1	1
Model Trimmer .		1	1
Steam cleaner		1	1
Pressure moulding machine		1	1
		1	1
Carborandum Disc			

Principal
Rishiraj College of Dental Sciences &
Research Centre, Gandhi Nagar, Bhopai

List of PG equipments

NAME	SPECIFICATION	Qty (1 unit)	Qty Aval
Dental Chairs and Units	Electrically operated, spittoon attachment, Halogen Light with 2 intensity, high power motorized evacuation system, Air rotor with miniature hand piece, Micro motor with miniature contrangle Hand piece, 3 way syringe, ultrasonic scaler with 3 tips, light cure unit LED based heat free, X-ray viewer, instrument tray, Dental Operator's stool with height adjustment (40% should pedo chair)	en Light with 2 lower motorized student and two for faculty per unit sece, Micro motor contrangle Hand wringe, ultrasonic light cure unit LED to the contral Operator's adjustment (40%	
Pedo extraction forceps sets		3	3
Autoclave for bulk instrument sterilization vaccum(front loading)		1	1
RVG with intra oral x-ray unit	·	1	1
Automatic developer		1	1
Pulp Tester		2	2
Apex Locator	·	1	1
Rubber dam kit	One set per student	9	9
Injectable GP condensation		1	1
Endodontic pressure syringe		1	1
Glass bead sterilizer		2	2
Spot welder		2	2

Principal

Rishiraj Coliege et Derital Sciences &
Research Centre, Garidhi Nagar, Bhopai

Ultrasonic scalers		2	2
Needle destroyer	,	1 .	1
Formalin chamber		1	1
Ultrasonic cleaner capacity 3.5 lts		1	1
x-ray viewer		2	2
Amalgamator		1	1
Plaster dispenser		2	2
Dental lathe		1	1
vibrator		2	2
typhodonts .	One set per pg student for 1 st year only		9
Soldering unit		1	1
Band pinching beak pliers		2 sets	2 sets
Proximal contouring pliers		2	2
Crown crimping pliers		2	2
Double beak pliers anterior and posterior		2	2
Lab micro motar		2	2
Acryliser		1	1
∕agnifying loupes ♥		1	1
Conscious sedation unit	Desirable	1	7 1

Privicipal
Rishiraj College o Dental Sciences &
Research Centre, Gandhi Nagar, Bhopai

Pulse oxymeter		1	1
Phantom table with phantom heads with attached light, airotor and micromotor	One set per pg student 1st year	1 per pg	3
Computer with internet connection with attached printer and scanner		1	1
LCD projector	,	1	1
Refrigerator		1	1

Principal
Rishiraj College of Dental Sciences &
Research Cente, Gandhi Nagar, Bhopai

DEPARTMENT: ORTHODONTICS AND DENTOFACIAL ORTHOPAEDICS

EQUIPMENTS LIST for BDS COURSE (100 ADMISSIONS)

S. No.	NAME OF THE , EQUIPMENT	Quantity (According to DCI)	Availability in the Department
		BDS (100 Admissions)	
1	Dental chairs and units	18 Chairs	18 UG Chairs + 14 PG Chairs = 32 Chairs
2	Vacuum / pressure moulding unit	1	02
3	Hydrogen soldering unit	l	01
4	Lab micromotor	4	06
5	Spot welders	4	06
6	Welder with soldering attachement	1	01
7	Model trimmer (Double disc)	0	03
8	Model trimmer (Single disc)	2	02
9	Light curing unit	0	06
10	High intensity light curing unit	0	02
11	Polishing lathes	2	04
12	Tracing tables	0	05
13	SLR digital camera	0	01
14	Scanner with transparency adapter	0	01
15	X-ray viewer	2	04
16	LCD projector	0	01
17	Autoclaves for bulk instrument Sterilization vacuum	2	02
18	(Front loading) Needle destroyer	· i	
19	Dry heat sterilizer	$\frac{0}{0}$.	01
20	Ultrasonic scaler	$\frac{0}{5} \qquad .$	01
21	Sets of Orthodontic	0	08
21	pliers (PGs)	U	07 sets
22	Sets of Orthodontic pliers (UGs)	10 sets	10 sets
23	Orthodontic impression trays	0	05 sets
24	Pressure Moulding Machine	1	01
25	Blow torch]	01

26	OPG with		01
	Cephalostat (in		!
	Radiology		:
	Department)		
27	Ultrasonic cleaner	0	01
	capacity 3.5 L		
28	Electropolisher	0	01
29	Typodonts with full	0	06
	teeth set (PGs)		
30	Typodonts with full	4	04
	teeth set (UGs)		
31	Anatomical	0	01
	articulator with face		. [
	bow attachments		
32	Free plane	0	07
	articulators		
33	Hinge articulators	0	04
34	Computer software	0	01
	for cephalometrics		
35	Computer with	0	01
	internet connection		
1	with attached printer		
<u> </u>	and scanner		
36	Refrigerator	0	01
37	Mini Implant kit	0	01
38	Plaster Dispenser	2	04 (02 wooden + 02
			metallic)
39	Vibrator	2	04
40	Soldering Torch	1	04
41	Base formers	4	04
42	Vaccum Mixer	<u> </u>	01
43	Sand blaster	0	01

DEPARTMENT: ORTHODONTICS AND DENTOFACIAL ORTHOPAEDICS

EQUIPMENTS LIST for PG COURSE (2 UNITS)

S. No.	NAME OF THE EQUIPMENT	Quantity (According to DCI)	Availability in the Department
		2 Units of PG Course	
1	Dental chairs and units	~	18 UG Chairs + 14 PG Chairs - 32 Chairs
2	Vacuum / pressure moulding unit	<u> </u>	02
3	Hydrogen soldering unit	1	01
4	Lab micromotor	5	06
5	Spot welders	5	06
6	Welder with soldering attachment	0	01
7	Model trimmer (Double disc)	3	03
8	Model trimmer (Single disc)	0	02
9	Light curing unit	2	06
10	High intensity light	2	02
	curing unit	!	
11	Polishing lathes	3	04
12	Tracing tables	5	05
13	SLR digital camera	1	01
14	Scanner with	1	01
	transparency adapter	!	
15	X-ray viewer	4 ;	04
16	LCD projector	1	01
17	Autoclaves for bulk	ı	02
	instrument		
	Sterilization vacuum	!	
	(Front loading)		·····
18	Needle destroyer	1	01
19	Dry heat sterilizer		UI
20	Ultrasonic scaler		08
21	Sets of Orthodontic pliers (PGs)	3 sets	07 sets
22	Sets of Orthodontic pliers (UGs)	0	10 sets
23	Orthodontic impression trays	5 sets	05 sets
2#	Pressure Moulding Machine	0	01
25	Blow torch	0	01
			

26	OPG with	0	01
	Cephalostat (in		
	Radiology		
	Department)		
27	Ultrasonic cleaner	1	01
	capacity 3.5 L		ļ
28	Electropolisher	1	01
29	Typodonts with full	3	06
	teeth set (PGs)		:
30	Typodonts with full	0	04
	teeth set (UGs)	1	,
31	Anatomical	1	01
	articulator with face	I	-
	bow attachments	:	
32	Free plane		07
	articulators		
33	Hinge articulators	4	04
34	Computer software	1	01
	for cephalometrics	İ	:
35	Computer with	1	01
	internet connection		
	with attached printer		
	and scanner		
36	Refrigerator	1	01
37	Mini Implant kit	0	01
38	Plaster Dispenser	0	04 (02 wooden + 02
			metallic)
39	Vibrator	0	04
40	Soldering Torch	0	04
41	Base formers	()	04
42	Vaccum Mixer	()	()]
43	Sand blaster	0	01

Signature of the HOD

DEPARTMENT: ORAL PATHOLOGY AND ORAL MICROBIOLOGY



NAME	SPECIFICATIONS	Required	Available	Remarks of Inspector
Dental Chairs and Units	With shadowless lamp, spittoon, 3 way syringe, instrument tray and suction	2	02	
Slides		100	350	•
Slide's Boxes	,	4	10	•
Microscopes		50	60	
Microtome		1	02	
Wax bath		1	02	•
Water bath		1	01	•

Signature of Principal/Dean with seal

Knife sharp	ner	1	01
Hot plate		1	01
Spencer kn	ife	1	. 01
Adequate	slides	1	01
projection s	ystem		

30 Dr

Principal
Rishiral College of Dental Sciences & Casaline Sciences & Research Centre, Garidhi Nagar, Bhopai

EQUIPMENTS:-

DEPARTMENT:

ORAL & MAXILLOFACIAL PATHOLOGY AND ORAL MICROBIOLOGY (PG)

S. No.	NAME	SPECIFICATION	Quan	tity	Availabilit .
1.			1 Unit	2 Units	
2.	Dental Chairs and Units	Electrically operated with	3	6	05
_		shadow less lamp,		}	
		spittoon, 3 way syringe,		I ,	
	<u> </u>	instrument tray and	İ		
		suction		I	
3.	Adequate laboratory glassware's	Reasonable quantity	i 	i 	Adequate
J.	as required for processing of	should be made available		; ;	available
	biopsy specimens and staining.		:		
4.	Adequate tissue capsules / tissue	Reasonable quantity		-	15
••	embedding cassettes	should be made available	•	1	
5	Paraffin wax bath	thermostatically controlled	1	. 1	02
6	Leuckhart pieces		10	10	24
7	Block holders		25	25	25
8	Microtome	Manual	1 1	1	01
9	Microtome	semi – automated	†	, 1	Çî
10	Tissue floatation water bath	thermostatically controlled	1	1	01
11	Slide warming table		1	1	01
12	Steel slide racks for staining		5	5	10
13	Diamond glass marker		2	2	. 02
14	Research microscope with phase		1	1	01
	contrast, dark field, polarization,		!	•	
	image analyzer ,		1	I	
	photomicrography attachments			•	
15	Multi head microscope	Penta headed	1	1	. ü1
16	Binocular compound microscope		2 for faculty and one	4 for faculty and	07:
			per student	, one per	
			; per stadent	student	
17	Stereo microscope		1	1	. 01
18	Aluminum slide trays		5	5	10
19	Wooden / plastic slide boxes		5	5	10
20	Wax block storing cabinet		5,000	10,000	. 01
			capacity	capacity	
21.	Slide storing cabinet		5.000	10,000	01
	3		capacity	capacity	
22.	Refrigerator		1	1	. 01
23.	Pipettes		5	5	. 05
24.	Surgical kit for biopsy	100,000	3	, 6	05
25.	Immuno histo chemistry lab	i ≜== ==	, 1	1	, 01
26.	Computer with Internet	· :	1	,-1	02
	-Connection with attached printer				
	and scanner		-1	1	
27.	LCD projector	L 5RFM	1	1	<u>,</u> 01

(Inspector:1)

Prinsplaceur 2 Rishiraj College of Dental Sciences & Research Centre, Gandhi Nagar, Bhopa

J		
28.	Desirable Equipment	nıl
29.	Cryostat	01
30.	Fluorescent microscope	nıl
31.	Hard tissue microtome	nii
32.	Tissue storing cabinet (frozen)	01
33	Microwave	•



Principal
Rishiraj College di Dental Sciences &
Research Cente, Gandhi Napar, Bhabai

DEPARTMENT: PUBLIC HEALTH DENTISTRY

NAME	SPECIFICATIONS	Required	Available
Dental Chairs and Units	As per specification	16	16
Autoclaves Having wet and dry cycle, which can achieve 135°C with minimum capacity of 20 liters.		2	2
Ultrasonic cleaner Minimum capacity 13 liters with mesh bucket with digital timer		2	2
Needle burner with syringe cutter		4	4
Diagnostic Kits	Mouth mirror, dental probe, college tweezers	50 sets minimum	50 sets minimum
MOBILE CLINIC			
Mobile dental van	Mobile dental van with two dental chairs with all the attachments and adequate sitting space for 15 to 20 people		1
Dental chair with unit Hydraulically operated with spittoon attachment, halogen light with 2 intensity, air ventury suction, airrotor, micromotor, 3 way-scaler and light cure, x-ray viewer, instrument tray, operating stool.			1
Autoclaves	Having wet and dry cycle, which can achieve 135°C with minimum capacity of 20 liters.	1	1
Intraoral x-ray	Portable	1	1
Glass bead sterilizers		1	1
Compressor	1.25HP	1	1
Metal Cabinet	With wash basin	1	1

Portable dental chair	Suitcase unit with airrotor, micromotor, scaler and compressor 0.25HP	2	2
Stabilizer	4KV	1	1
Generator	4KV	1	1
Water tank	400ltrs	1	1
Oxygen cylinder		1	1
Public address system		1	1
TV and video cassette player		1	1

The my Content of Denter & for a few of Content of Chandham and the second of the content of the

Principal
Rishiraj College of Dental Sciences &
Research Centre Gandhi Nagar, Bhupai

	5	5
Demonstration		
models	L	

	HISTOPATHOLOGY	ROOM			
_	Microtome	Manual/automatic	1	1	
_	Wax Bath		_1		
	Water Bath		1	1	
	Knife Sharpener		1		
	Spencer Knife]	1	
_	Disposable Blade		lset	1 set	
_	Hot Air Oven		1		
	Organic Tissue Capsule	Small	2	2	
-	Distilled Water Plant		1	1	
	Diamond Tip Pencil]	1	
_	Glass Dropper Bottle		5	5	
	Glass Bottle With Lid		5	5	
	Wide Mouth Bottles		5	5	
_	Glass Funnel		5	5	
	Glass Pipette		5	5	
	Glass Measuring Jar		5	5	
_	Petri Dish 4" Glass		5	5	
_	L Blocks		3	3	
_	Loop Holder		3	3	
-	Magnifying Glass		1	1	
	Toothed Forceps		5	5	
	Plastic Dropper		5	5	
_	Petri Dish 50mm Glass		5	5	
	Gas burner/Spirit Lamp		1	1	
_	Processing Bottles		5	5	
-	Slide Warming Table		1	1	
_	Slide Drying Tray		1	1	
_	Slid Corning Tray		1	1	
_	Slide Carrying Tray	_	1	1	
	Staining Basket SS Staining Trough SS	Stainless steel	1	1.	-

PRINCIPAL PRINCIPAL Bhopal Risearch Contest, Gardhinager Bhopal Risearch Contest, Gardhinager Bhopal Risearch Contest, Gardhinager Bhopal Risearch Contest, Gardhinager Bhopal Risearch Contest, Gardhinager Bhopal Risearch Contest, Gardhinager Bhopal Risearch Contest, Gardhinager Bhopal Risearch Contest, Gardhinager Bhopal Risearch Contest, Gardhinager Bhopal Risearch Contest Risearch Contest Risearch Contest Risearch Contest Risearch Contest Risearch Contest Risearch Contest Risearch Contest Risearch Contest Risearch Contest Risearch Contest Risearch Contest Risearch Contest Risearch Contest Risearch Contest Risearch Contest Risearch Contest Risearch Contest Risearch Contest Risearch Rise

Rishiraj College of Dental Science, Research Centre, Bandhi Nagar, Birc

	Staining Trough Glass			<u> </u>	 	
	Slide Staining Rack SS	Stainless steel		1	 	
	Slide Box			1	 	<u> </u>
	Slides Storage Cabinet			1	 	
	Wax Block Storing Cupboard			1		
	Stop Watch					
ĺ	1					
C	ORAL PATHOLOGY	REPORTING S	STAT	TION		
С	ORAL PATHOLOGY	REPORTING S	STAT all	TION		i
С				I I		1
С	ORAL PATHOLOGY Microscope – Trinocular Colour Printer	With		l l		1

Remai Cultinge of Deniet action in the form h Conter, Gandhinagur atto the

Principal
Rishiraj College di Dental Sciences &
Research Centre, Gandhi Nagar, Briopal

Rishiraj College of Dental Sciences & Research Centre, Bhopal (M.P.)

Department Of Oral and Maxillofacial Surgery

Annexure

List Of Anesthesia Equipment

- 1. Boyle's apparatus.
- 2. Oxygen cylinder (Jumbo and small size)
- 3. Nitrous oxide cylinder (Jumbo and small size)
- 4. Ambu Bag •
- 5. Laryngoscope with Different sizes of Mac Blades
- 6. Cardiac monitor
- 7. Pulse oximeter
- 8. Magill's Forceps
- 9. Stethoscope

1)

- 10. Anesthetic Trolley
- 11. Emergency drug Trolley
- 12. ET tubes (all sizes)

13. Suction apparatus

Principal

Rishiraj College of Dental & Research

Centre Gandhi Nagar, Bhopal

Depti of Surger

Depti of Surger

REDS A RC. SHOPA

Rishiraj College of Dental Sciences & Research Centre, Bhopal (M.P.)

Department Of Oral and Maxillofacial Surgery

Annexure

List OfEquipments in Intensive Care Unit

- 1. Ventilator
- 2. Cardiac Monitor
- 3. ECG Machine
- 4. Nebulizer
- 5. BP Apparatus
- 6. Stethoscope
- 7. Room Heater
- 8. Two Adjustable Cots with Mattress and Pillows
- 9. Weighing Machine
- 10. Wall Oxygen with two humidifier
- 11.Oxygen Cylinder with Connections
- 12. Medicine Trolley
- 13. Suction Apparatus
- 14. Air conditioner
- 15. Saline Drip Stands
- 16. Foldable Mobile Partition Stand

Rishiraj College of Dental & Research
Centre Gandhi Magar, Descard

Hammy of surger

Rishirajcollege of Dental Sciences and Research Centre, Bhopal Department of Oral and Maxillofacial Surgery

Annexure

List of sterilization equipment

Šno	Equipment	Quantity
5110	Single drum top loading autoclave	1
2	Double drum top loading autoclave	2
3	Front loading autoclave	4
4	Formalin chamber	3
5	UV chamber	1
6	Ultrasonic cleaner	2

Deptt. of Surger

Deptt. of Surger

Recus & RC. BHopal

Pfincipal
Rishiraj College of Dental & Resear
Centre Gandhi Nagar, Bhopal

Rishiraj College of Dental Sciences and Research Centre, Bhopal Department of Oral and Maxillofacial Surgery

List of equipments (as per DCI proforma for periodic inspection of BDS course- 100 seats)

, A) Exodontia

Name	Specifications	Required	Available
Dental chairs and	As per specification	25	25
units	· .		
Autoclaves	Front loading having wet	4	4
	and dry cycle, which can		
	achieve 135 degree celcius		
	with minimum capacity of		i
	20 litres	<u></u>	
Ultrasonic cleaner	Minimum capacity 13 litres	2	2
	with mesh bucket		
Needle burner		8	8
with syringe			
cutter			
Extraction forceps	Complete set	20	20
set	•		10
Dental elevators	Complete set	10	10
Minor oral	,	· 6	6
surgery kits			2
Emergency drugs		2	2
tray			<u> </u>
X ray viewers		2	2
BP apparatus		2 2	2 2
Stethoscope		2	2
Thermometer			1
Glucometer		1	2
Oxygen cylinder		2 2	2
Oxygen mask		Z	2
a <u>dult</u>			2
Oxygen mask		2	4
pedo			3
Impaction kit		3	<u> </u>
Lab micromotor		3	3
with hand piece			4
Trauma kit		1	1
High volume		2	2
suction			
Surgical straight		4	4
hand piece	;		<u> </u>
Diagnostic kits	Mouth mirror, dental probe, college tweezers	50 sets minimum	50 sets

.

Principal
Rishiraj College of Dental Sciences &
Research Centre Gandhi Nagar, Bhopal

B Minor surgery

	-i-Gention	05	05
Dental chairs	As per specification	- -	
and units			

HOD

Department of Oral and

Maxillofacial surgery

Maxillofacial surgery

Rishiraj College of Dontal & Research
Centre Cond'il Naçor, Bhopal

Rishiraj Calleghaf Dentel Science & ...
Rosparch Center, Gandhinagar Bhopal

Principal

Rishiraj College di Denlai Sciences &
Research Centre, Gandhi Nagar, Bhopal

			AVAILABILITY	
	ATION	QUANTITY Per PG	9	ţ
	SPECIFICATION	One chair & unit per PG		1
AME	Electrically operated with	student with unit for	2	
ental chairs and units	shadowless	Two chairs with unit for		
'	lamp,spittoon,instrument tray	the faculty		
	and high vaccum		12	1
, _	suction, micromotor/Airrotor	2	2	
	Front loading	1	1	
Autoclave	Top loading	1	1 set	
		1	2	1
umigators	With all hand pieces		1	
Oscillating saw	1	2		
curgical instruments		1		
A General Surgery Kit	+	3	3	
g Tracheostomy kit		1	1	
C.Minor oral surgery kit		1	1	
D.Osteotomy kit			1	
E.Cleft surgery kit		1	2	
F.Bone grafting kit		2		1
G.Emergency kit		2		
G.Emergency			2	\
H.Trauma set including		2		ì
bone plating kit		\		
1.Implantology kit with			2	
physiodispensor/(standard/		1		
imported ISI approved)			1	
J.Electrocautery		1		
Distraction osteogenesis			Nil	
		1		
kit(desirable) Operating microscope and	_ \		2	
Microsurgery kit (desirable)		2	2	
Microsurgery		1	1	
Dermatomes Formalin chamber		1	1	
Formalli Citation		1	1	
Pulse oxymeter		1		
Ventilator Major operation theatres \	with		2 beds	
i u sacilitios		2 beds	1	
Recovery I.C.U with all	1			
League III Support				
	. \		<u></u>	
bag, suction, emergency de	rug		1	
kit, pulse oximeter		1	20	
Fiber optic light		20	1	
Fiber optic iight		1		
Inpatient beds Fiber optic laryngoscope		desirable	1	
Fiber optic larying seep in		1		
h internet			\	
Computer with internet	ed \			
connection with attache printer, scanner and pro	iector			
printer, scanner and pro	·			

Principal
Principal
Rishipal College of Bental Sciences &
Research Centre. Gandhi Nagar, Bhopal
Research Centre.

Head of the Department

Department of oral and Maxillofacial surgery

ishira) Co for (a) E cotto 8 Pessore

Powert Contest Gardhinagar Brophin

TO TO

۱ س

Rishiraj college of Dental Sciences and Research Centre, Bhopal Department of Oral and Maxillofacial Surgery

Annexure

List of furniture (Area wise)

Undergraduate clinic		
Table for staff	1	
Cushioned chairs	2	
Plastic chairs	3	
Table for post graduates	1	
Table for interns	1	
Almirah	1	
Side locker	1	

UG sterilization room	
Table	2
Storage rack	1
Almirah	1
Chair	1
Wooden cabinet	1

Patient waiting area	· ·
7 units	of 3 chairs each

Post graduate clinic	
Tables	3
Plastic chairs	2
Almirah for store	2
Wooden cabinet with granite top	1
Side locker	1

Reader room 1		
Almirah	1	
Boss chair	1	
Big table	1	
Side table	<u> </u>	
Cushioned chairs	2	
Plastic chair	1	

h Contor Gardninavar of 15

Rishiraj College o Dentai Sciences & Research Centre, Bandhi Nagar, Bhopai

Reader room 2		
Table	1	
Boss chair	1	
Plastic chairs	2	

Staff room		
Wooden cabinet for study and storage	1	
Table	1	
Chairs	4	- <u> </u>
Small almirah	3	
Almirah with 4 lockers	1	

Reception		
Tables	2	
Chairs	2	

HOD room		
Table	1	
Boss chair	1	
Cushioned chairs	1	
Almirah	4	
Side table	1	
Computer table	1	······································

Male ward		
Patient beds	20	
Bed side lockers	7	

Female ward		
Patient beds	20	·
Bed side lockers	6	

Principal

Principal

Rishiraj Colloge of Dental & Research Center Gandhi Nagar, Bhebal May No. 28 And Andrew Center Gandhi Nagar, Bhebal May No. 28 Andrew Center Gandhi Nagar May No. 28 Andrew Center Gandhi Nagar May No. 28 Andrew Center Gandhi Nagar May No. 28 Andrew Center Gandhi Nagar May No. 28 Andrew Center Gandhi Nagar May No. 28 Andrew Center Gandhi Nagar May No. 28 Andrew Center Gandhi Nagar May No. 28 Andrew Center Gandhi Nagar May No. 28 Andrew Center Gandhi Nagar May No. 28 Andrew Center Gandhi Nagar May No. 28 Andrew Center Gandhi Nagar May No. 28 Andrew Center Gandhi Nagar May No. 28 Andrew Center Gandhi Nagar May No. 28 Andrew Center Gandhi Na

OPERATION THEATRE COMPLEX	
OI BIGITTON THEATRE COMPLEX	
ICU	
Patient beds	2
Bed side lockers	4
Table	1
Chair	1
Doctors duty room	
Beds	2
Table	1
Chair	1
Refrigerator	1
Almirah with 4 lockers	1
Operation therater proper	
Almirah	2
Tables with granite top	2
Other furniture in ot complex	
Shoe rack	2
Almirah	3
Almirah with 4 lockers	1
Table	3
Side locker	1

Seminar room		
Chairs	34	
Table	1	
Podium	1	
Stool	1	

Rishiraj College of Dental & Research
Centre Gandhi Nagar, Bhopal

Wall & Warrille F. G. Bricks!

Principal
Rishiraj College of Dental Sciences &
Research Centre, Gapthi Nagar, Bhoval

Rishirajcollege of Dental Sciences and Research Centre, Bhopal Department of Oral and Maxillofacial Surgery

Annexure

List of hand instruments

S.no	Instrument with specification	Quantity
1	Mouth mirror	49
2	Straight probe	45
3	Tweezer	43
4	Periosteal elevator	44
5	Extraction forceps (complete set of maxillary)	250
6	Extraction forceps (complete set of mandibular)	162
7	Dental elevators (complete set	222
	comprising of straight, cryers,	232
	crossbar, apexo and warwickjames)	
8	Bard parker handle no 3	30
9	Bard parker handle no 4	. 6
10	Howarth's periosteal elevator	7
<u>11</u>	Straight surgical hand pieces	10
12	Artery forceps	55
13	Ellis forceps	13
14	Babcock's forceps	3
15	Kocker's forceps (curved)	2
16	Sponge holder	2
17	Cheatle forceps	5
18	Needle holder	42
19	Scissors	41
20	Wire twister	3
21	Wire cutter	2
22	Dissecting scissors	7
23	Adson's tissue holding forceps	15
24	Atraumatic tissue holding forceps	33
25	Bristow's zygoma elevator	33
26	Rowe's zygomatic elevator	1
27	Asche's nesal septal forceps	2
28	Walsham's nasal forceps	
		2
29	Rowe's maxillary disimpaction forceps	1 Pair
30	Hayton William forceps	/ 2
31	Malleable copper retractor	2

Rishiral College of Dental Sciences & Research Centre, Garithi Nagar, Bhopal

32	Langenback retractor	
J 00 T		6
33	Condyl alveolar retractor	2
34	Condylar retractor	1.
35	Chiesels	
30	Pterygoid chisels	5
37	Farabeau chisels	7
38	Mallet	1
39	Histers mouth gag	4
40	Ferguson's mouth gag	1
41	Smith's bone spreader	2 pair
42	Austin's retractor	1 pair
43	Bone file	11
44		16
45	Bone rongeur	11
	Surgical curettes (double ended,	53
46	different sizes)	
47	Suction tips	23
48	Tongue retractor	6
49	Nasal septum osteotome	2
50	Skin hooks	2
51	Orbital floor retractor	2
52	Verniercaliper	1
53	Sigmoid retractor	2
54	Hand drill	1
55	Bone trephine	4
56	Brodie probe	2
57	Cottle elevator/osteotome	2
58	Desmarres	1
59	Fine gouge	5
60	Fine osteotomes	8
61	Finger saw	2
62	Mastoid suction cannula	1
63	Gigli saw handles	2
64	Kilner C shaped	4
	Lacrimal probe	4
65	Mandibular awl set	1
66	Moons probe	5
67	Ramus stripper	
68	TMJ retractor	
69	Tracheal dilator	2
70	Towel clips	1
71	Trocar sleeve	32
72 •	Zygomatic bone hook	1
73	Magill's forcep	2
74	Spatula SS	6
75	Orban's knife	1
76		5
	Ball Burnisher	2

Rishiral Corp.

Rishiraj College of Dental Sciences & Research Centre Gandhi Nagar, Bhubai

Rishiraj College of Dehtel Science & Research Center, Gandhinayar, Bhopal

Rishiraj College of Dental Sciences and Research Centre, Bhopal Department of Oral and Maxillofacial Surgery

Annexure

1	No. of PG Chairs	11 (Fully automatic
2	No of UG Chairs	30
3	No of air rotors	Nil
4	No of compressors	2
5	No of electrical motors	14
6	No of ultrasonic scalers	Nil
7	No of light cure units	Nil
8	No of suction apparatus	13

Rishiraj Collage of Duntal & Research
Centra Galich Magar, Ehopal

Toph of Surgar

Richten Conege in Denier referred &

Principal
Rishiraj College of Dental Sciences &
Research Centre, Gandhi Nagar, Bhopal

נלינות

?}:

19. <u>EQUIPMENTS</u>(ANNEXURE XVI) DEPARTMENT: ORAL MEDICINE AND RADIOLOGY

S.No.	Name	Specification	Availability	ı
1.	Dental Chairs and Units	Electrically operated	i :	•
		with shadowless lamp, spittoon, 3 way syringe.	121	
		instrument tray and	•	1
		suction	•	
:			1 Unit	
2.	Intra Oral X-ray Machine] 1	3
3.	RVG with intra oral	55-70 kVp with digital	1	1
:	radiography machine	compatibility		
:	(FDA Approved)		in the second	
4.	Extra oral radiography	100 kvp	1	1
:	machine	District and the second		4
<u>;</u> 5.	Panoramic radiography	Digital compatibility		1
i :	(OPG) machine with cephalometric and TMJ		1	
	attachment with printer			
6	Intra-oral camera		1	1
. 3 7	Pulp tester		. ,	3
· 8	Autoclave	· · · · ·	! 1	1
9	Punch biopsy tool	· · · · · · · · · · · · · · · · · · ·	2	2
10	Biopsy equipment		1	2
11	Surgical trolley		2	2
12	Emergency medicines kit		 1	1
13	Extra oral cassettes with	**	4	5
	intensifying screens			
· ·	(Conventional and rare earth)			
14	Lead screens		2	4
15	Lead aprons		2	4
16	Lead gloves		. 2	2
17	Radiographic filters		1	1
	(Conventional and rare earth)		+	
18	Dark room with safe light		; 1	1
10	facility			0
19	Automatic radiographic film		. 2	2
20	processors Padiographic film storage			1
20	Radiographic film storage lead containers		. 1	1
21	Thyroid collars	A THE RESIDENCE AND ADMINISTRATION OF THE PARTY OF THE PA	1 1	2
22	Digital sphygmomanometer			1
23	Digital blood glucose tester		; <mark>'</mark> , , .	1
24	Digital camera		. '	1
25	X-ray viewer boxes		$\frac{1}{2}$	10
26 •	Lacrimal probes		2 sets	2 sets
27	Sialography cannula		2 sets	2 sets
28	Illuminated mouth mirror and	•	2 30.13	2 30(3
0			L	F

(Inspector:1)



(Inspector 2)

		probe			
	29	Computer with internet connection with attached printer and scanner		1	1
•	30	CBCT	Optional	, 1	
5 !	31	LCD projector		1	1
	32	Refrigerator		1	1

Principal
Rishing College of Denial Sciences &
Research Centre, Gandhi Nagar, Bhopal

(Inspector:1)

(Inspector 2)

DEPARTMENT OF PROSTHODONTICS, CROWN & BRIDGE AND IMPLANTOLOGY

UG LIST

Name	Specification	Quantity			
	•	Required	Available	Remarks	
	,			of	
			:	Inspector	
Dental Chairs and Units	As per specification	34	34	 	
Semi adjustable articulator	With face bow	4	4		
Extra oral/intra oral		4	4		
tracer		1	!	: :	
Dewaxing unit		2	2		
Curing unit		2	2		
Dental casting machine		1	1		
Wax burnout furnace		1	1	.	
Pre heating furnace		1	1	-	
Surveying unit		2	2		
Heavy duty hand piece	Lab micromotors	4	4	 	
Autoclave	Having wet and dry	2	2	-	
	cycle, which can		!		
	achieve 135°C with				
	minimum capacity of				
	20 liters		 		
Needle burner with		2	2		
syringe cutter		<u> </u>	L .		
CAD CAM		1(Optional)			
LAB					
Plaster Dispenser	One each for plaster	2	2		
	and stone plaster				
Model Trimmer with		1	1		
Carborandum Disc				·	
Model Trimmer with		2	2	:	
Diamond Disc			\ 	·	
Acrylizer		3	3		
Lathe		2	2		
Flask press		44	4		
Deflasking unit		4	4	· · · · · · · · · · · · · · · · · · ·	
Dewaxing unit		3	3		
Hydraulic Press		3	3		
Mechanical Press		2	2		
Vacuum mixing machine		1	1		
Curing pressure pot		1	1		
Hot water sterilizer	Compound bath	2	2		
Geyser		2	2		
Phantom heads		50	50		

	Pre-clinical working	Gas connection &	100	100	!
ļ	tables	bunson burner		:	

CERAMIC AND CAST PARTIAL LABORATORY

NAME	SPECIFICATIONS	Required	Available	Remarks of
		!		Inspector
Plaster Dispensor	One each for plaster and stone plaster	2	2	· · · · · · · · · · · · · · · · · · ·
Duplicator		1	1	
Pindex System		1	 	
Circular saw		1	1	
Burn out furnace	· - · · · · · · · · · · · · · · · · · · ·	1	1	•
Sandblasting machine	With two containers	1	+ -	
Electro-polisher		i 1	† <u>†</u> · · · · · ·	
Model Trimmer with		1	1	
Carborandum disc		1	· •	:
Model Trimmer with		1	1	
Diamond disc		ļ -	- !	1
Induction casting		<u> </u>	† · · · ;	•
machine		i i	-	
Programmable porcelain		1	+ · · · · · · · · · · · · · · ·	
furnace with vacuum			-	
pump with instrument		!	:	
kit and material kit			1	
		:		
Spot welder with		1	1	
soldering, attachment of		İ	1	
cable				
Vacuum mixing machine		l	1	
Steam Cleaner		1	1	•
Spindle Grinder 24,000		1	1	
RPM with vacuum			i	:
suction				
Wax heater		1	1	
Wax carver		1	1	
Curing pressure pot		1	1	
Milling machine		1	1	
Heavy duty lathe with		1	1	•
suction			.	
Preheating furnace	ļ	1	1	· · · · · · · · · · · · · · · · · · ·
Palatal trimmer		1	1	
Ultrasonic cleaner	5 liters capacity	1	1	
Composite curing unit		1	1	•
Micro surveyor		1	1	-4

PRE-CLINICAL PROSTHETICS	Work table preferably complete	60	60	
LABORATORY	stainless steel fitted with light, Bunsen burner, air blower, working stool. Adequate number of lab micro motor with attached hand piece	20	20	; ;

PLASTER ROOM FOR PRE-CLINICAL WORK				
Plaster dispenser	One each for plaster and stone plaster	2	2	
Vibrator		2	2	
Lathe		2	2	
Model Trimmer		1	1	
Carborandum Disc		1	1	
Diamond disc		1	1	

POST GRADUATE LIST

EQUIPMENTS

DEPARTMENT: PROSTHODONTICS AND CROWN & BRIDGE

S. No.	NAME .	SPECIFICATION	Quantity		Availability
1.	Electrical Dental Chairs and Units	With shadowless lamp, spittoon, 3 way syringe, instrument tray and motorized suction, micromotor and airotor attachment with handpieces.	One chair and unit per PG student and two chairs with unit for the faculty.		
			1 Unit	2 Units	
2.	Articulators – semi adjustable/ adjustable with face bow		6	12	16
3.	Micromotor – (Lab Type can also be attached (fixed) to wall		2	4	4
4.	Ultrasonic scaler		2	2	2
5.	Light cures		2	2	2
6.	Hot air oven		1	1	1
7.	Autoclave (front loading)	· · · · · · · · · · · · · · · · · · ·	2	2	2
8.	Surveyor	 	2	2	2
9.	Refrigerator		1	1	1
10.	X-ray viewer		1	2	2
11.	Pneumatic, Crown bridge remover		2	3	2
12.	Needle destroyer		1	2	2
13.	Intra oral camera		1	1	1
14.	Digital SLR camera		1	1	1

15.	Computer with internet connection with attached printer and scanner		1	1	1
16.	LCD projector		1	1	1
-	Clinical Lab for P	rosthetics		; 	
1.	Plaster dispenser		2	2	2
2.	Model trimmer with carborandum Disc		1	2	1
3.	Model trimmer with diamond disc	A	1	2	1
4.	High speed lathe		2	3	3
5.	Vibrator		2	4	2
6.	Acrylizer		1	2	1
7.	Dewaxing unit		1	2 ,	1
8.	Hydraulic press		1	1	1
9.	Mechanical press		1	1	1
10.	Vacuum mixing machine		1	1 '	1
11.	Micro motor lab type		2	3	2
12.	Curing pressure pot		1	1	· <u>1</u> ···
13.	Pressure molding machine		1	1	1
	Chrome – Cobalt Lat	D Equipment	! !	1	
1.	Duplicator		1 1	1 '	1
2.	Pindex system		1	1 "	1
3.	Burn-out furnace	· · · · · · · · · · · · · · · · · · ·	1	1	1
4.	Welder		1	1	1
5.	Sandblaster	Micro and macro	1 1	1	1 -
6.	Electro – polisher		1	1	1

7.	Model trimmer with carborandum disc		1	1	1
8.	Model trimmer with diamond disc		1	1	1
9.	Model trimmer with double disc (one		1	1	1
	Carborandum and one diamond disc)	!	ς.	!	i
10.	Casting machine, motor cast with the		1	1	1
	safety door closure, gas blow torch with regulator	· !		1	:
11.	Dewaxing furnace		1	i 1	† 1
	Induction casting machine with vacuum pump, capable of casting titanium chrome cobalt precision metal		1	1	
12.	Spot welder with soldering, attachment of cable		1	! 	 1
13.	Steam cleaner		1	. 1	1
14.	Vacuum mixing machine		1	1	1
15.	Spindle grinder 24,000 ROM with vacuum suction	!	1	1	. 1
16.	Wax heater		2	3	2
17.	Wax carvers (Full PKT Set)		2	3	2
18.	Milling machine		1	1	† 1 1
19.	Stereo microscope		1	1	1
20.	Magnifying work lamp		1	1	1
21.	Heavy duty lathe with suction		1	1 1	1
22.	Preheating furnace		1	1	1
23.	Dry model trimmer		1	1	1
24.	Die cutting machine		1	. 2	. 1
		<u> </u>		L	·

25.	Ultrasonic cleaner		. 1 ·	1	1
26.	Composite curing unit		1	1	1
	Ceramic Lab Ec	quipment	L		
1.	Fully programmable porcelain furnace		1	1	1
	with vacuum pump '			! !	
2.	Ceramic kit (instruments)		3	3	3
3.	Ceramic materials (kit)		1	1	1
4.	Ceramic polishing kit		2	2	2
	Implant Equip	oment			
1.	Electrical dental chair and unit		1	1	1
2.	Physio dispenser	•	1	1	1
3.	Implant kit	Minimum 2 systems	2	2	2
4.	Implants		10	10	10
5.	Prosthetic components	· · · · · · · · · · · · · · · · · · ·	10	10	10
6.	Unit mount light cure		1	2	1
7.	X-ray viewer		1	2	1
8.	Needle destroyer		1	2	1
9.	Ultrasonic cleaner capacity 3.5 Its		1 .	1	1
10.	Autoclave programmable for all recommended cycles		1	2	1
11.	X-ray machine with RVG		1	1	1
12.	Refrigerator		1	1	1
13.	Surgical kit/prosthetic kit		2	2	2
14.	Educating models		1	1 '	1
15.	Implant removing instruments		1	1	1

DEPARTMENT OF PROSTHODONTICS CROWN, BRIDGE AND IMPLANTOLOGY




















DEPARTMENT OF CONSERVATIVE AND ENDODONTICS

















DEPARTMENT OF PEDIATRIC AND PREVENTIVE DENTISTRY














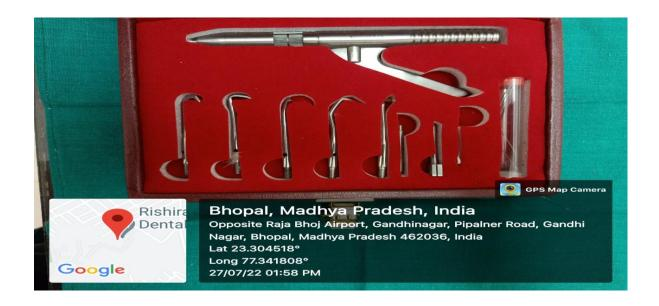




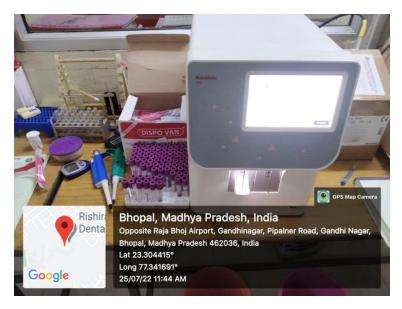








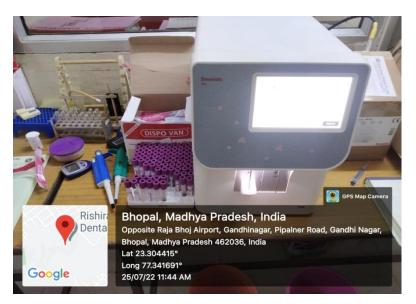
DEPARTMENT OF ORAL PATHIOLOGY













DEPARTMENT OF ORTHODONTICS AND DENTOFACIAL ORTHOPEDICS






















DEPARTMENT OF ORAL AND MAXILLOFACIAL SURGERY









DEPARTMENT OF ORAL MEDICINE AND RADIOLOGY

ORTHOPANTOMAGRAM





PG REQUIREMENTS OF DC! (Periodontology)

S. No.	NAME	SPECIFICATION	Quantity	Availability
•	Dental Chairs and Units	Electrically operated with shadowless lamp, spittoon. 3 way syringe, instrument tray and motorized suction, micromotor attachment with contra angle handpiece airote: attachment, ultrasenic scaler (Fiezo, with detachable autoclavalise hand piece	One chair and unit per post-graduate student and Two chairs with unit for the faculty	8
			1 Unit	A
¢.	Auto clave (fully automatic) front loading		1	† •
	Steel bin	:	· - <u></u> <u>- L</u> ;	, . Z
	Airoter hand pieces		2	-···
į.	UV chamber		- 1	· }
ζ,	Formalin chamber	1	-1	1
•	W.H.O prohe Nabers prohe		2	
	Williams probe			
10	UNC-15 probe	!	4	,4
11	Gold Man fox probe			1
12	Pressure sensitive probe		1	1
17	Marquis color coded probe			1
14	Supra gingıval scalers	set		· · · · · · · · · · · · · · · · · · ·
15	Sub gingival scaler	set	· · · · 2	2
÷ .;	Arkansas sharpening stone	· · · · · · · · · · · · · · · · · · ·	. 	
			, t	

Rishiraj College of Dental Sciences & Research Centre, Gandhi Nagar, Bhupal

Surgical instruments

•				
Routine surgical instrumen	A 1 to 1 to 1 to 1 to 1 to 1 to 1 to 1 t	; ;		•
nquis periosteal elevator.	I KII (Be set	the second second second	2	
. 4	į		٤,	:
2 Surgery trolleys				·
3 X ray viewer	Maria Caranta		6	
4 Surgical agency				·····
4 Surgical cassette with sterilis pouches	ation	the second		·
			c,	
Electro surgery unit		ner er er er er er er er er er		•
Special O				The second second second second
Special Su Kirkland's kere	rgical Instruments	· · · · · · ·		the second second
	se:	-		• · · · · · · · · · · · · · · · · · · ·
2 Orban's knife	and the second of the second o		1	,
Paguetto blade	set		1	
Paquette blade handle Krane kaplan pocket marker	P	Contract to the second	-	en en en en en en en en en en en en en e
Mc Calls universal curettes	set	** ****	· · ·	**************************************
	set		1	· · · · · · · · · · · · · · · · · · ·
Gracey's curettes (No 1-18)	se;			· · · · · · · · · · · · · · · · · · ·
Mini five curettes			2	
Cumino	set			1
Cumine scalar		1.5	- 	
Mallet			i	1
) Chisel		!	1	
		·		
Oschenbein chisel	straight curved			
Schluger bone file			1	: 1
			- .	
Bone fixation screw kit	· .		·	i 1
Bone scrapper	* * · · · · · · · · · · · · · · · · · ·	•	1	; 1
			- 1	· · · · · · · · · · · · · · · · · · ·
Bone trephines for harvesting	1 sel	the same	-	. 1
autografts	•		1	1
Bone regenerative materials	4			
materials	Bone graft and GTR		5	A CONTRACTOR OF THE SECOND
	membranes	•		. 0

14

16

Principal
Rishira; College of Bental Sciences 8
Research Centre, Galidhi Nagar, Bhopal

17	Local drug delivery systems	At lea	ast two different agents	. ,	1 each		?
18	Root conditioning agent	At lea	ast two different agents	· - · · · ·	2		2
19	Micro needle holder						1
20	Micro scissors				1	- · · · · · · · · · · · · · · · · · ·	1
21	Magnifying loop (2.5 - 3.5)	÷			1 1		1
22	Operating microscope		optional		1		
23	3rd generation digital probe		optional	1	,	;	•
(· ·	Bone expander and bone crester		optional	•	1		
<i>2</i> 5	Distraction osteogenesis kit		optional		1	: :	
26	Bone mill	-	optional	= 44	1		
27	Bone graft : membrane placement spoon		<u></u>		1	:	1
, i - i	Bone condenser			,	4		1
29	Peizo-surgery unit	-	optional	_ = ==			
á)	Centrifuge for PRP/PRF preparation	, .	optional				
43	Soft tissue laser (8 watt)	,		· · · · ·			• •
1.1	Osteotome		se!				•
			optional				
	MISCELLANEOUS	INSTRUME	NTS				
1	Composite gun with material kit				* *		1
	Splinting kit with material				2.		2
	Composite finishing kit	-		-	- · · ·		1
4	Glass Ionomer cement			·	•		!
f	Digital camera				1		1
ı	Intra Oral camera						1
	Accounts of the country frequency						• .

Principal
Rishirai College of Dental Sciences &
Research Centre, Gandhi Napar, Brupal

7	Ultrasonic cleaner		# · · · · · · · ·	4	1
8	Emergency kit			1	1
Ģ	Refrigerator	i	<u> </u>	1	1
10	X-ray viewer			2	2
11	LCD projector		· · · · · · · · · · · · · · · · · · ·	1	; <u></u> 1
12	Computer with internet connection attached printer and scanner	with			······································
13	Implant Equipment	• • • • • • • • • • • • • • • • • • • •	· · · · · - =	· •	;
14	Electrical dental chair and unit		· · • • • · · · · · · · · · · · ·		
	Physio dispenser	· · · · · · · · · · · · · · · · · · ·		i	A
14,	Implant kit		vo different tems	2	2
16	Implants	i i i i i i i i i i i i i i i i i i i		10	12
16 17	Implant maintenance kit (plastic			10 1 set	12 1 SET
	·				19 SET
1/	Implant maintenance kit (plastic instruments)				1 SET
17	Implant maintenance kit (plastic instruments) Implant guide				1 SET
17 18 -6	Implant maintenance kit (plastic instruments) Implant guide X-ray viewer				1 SET
17 18 39 20.	Implant maintenance kit (plastic instruments) Implant guide X-ray viewer Needle destroyer Ultrasonic cleaner capacity 3.5 lts Autoclave programmable for all				1 SET
17 18 -9 20 -71	Implant maintenance kit (plastic instruments) Implant guide X-ray viewer Needle destroyer Ultrasonic cleaner capacity 3.5 lts				1 SET
17 18 -6 20 71 22	Implant maintenance kit (plastic instruments) Implant guide X-ray viewer Needle destroyer Ultrasonic cleaner capacity 3.5 lts Autoclave programmable for all recommended cycles				1 SET
17 18 19 20 21 22 23	Implant maintenance kit (plastic instruments) Implant guide X-ray viewer Needle destroyer Ultrasonic cleaner capacity 3.5 Its Autoclave programmable for all recommended cycles RVG with x-ray machine				19 1 SET
17 18 -9 20, 71 22 23 -4	Implant maintenance kit (plastic instruments) Implant guide X-ray viewer Needle destroyer Ultrasonic cleaner capacity 3.5 Its Autoclave programmable for all recommended cycles RVG with x-ray machine Refrigerator				1 SET
17 18 19 20 71 22 23 74	Implant maintenance kit (plastic instruments) Implant guide X-ray viewer Needle destroyer Ultrasonic cleaner capacity 3.5 Its Autoclave programmable for all recommended cycles RVG with x-ray machine Refrigerator Surgical kit				1 SET

Rishiraj College of Dental Sciences & Rosearch Centre, Gandhi Nayar, Bhasal

UG REQUIREMENT OF INSTRUMENTS (Periodontology)

NAME	SPECIFICATIONS	Required	Available
D . 101	<u> </u>		
Dental Chairs and	Atleast 50% of the units should	34	7 34
Units	have the Ultrasonic scaler with		
· • · · · · · · · · · · · · · · · · · ·	high volume suction.		*** - ***
	Note: Atleast 25% of the units		3
	should have the Airpolisher.		
Surgical	:	6	
instru <u>ment sets</u>	• • • • • • • • • • • • • • • • • • • •		
Autoclave	Having wet and dry cycle	3	3
	, which can achieve 135°C with		
<u> </u>	minimum capacity of 20 liters.		
Ultrasonic Cleaner	Minimum capacity 13 liters	2	4
	with mesh bucket	1	
Elect ro surgic al	1	1	1
cautery	i		•
Needle burner with	to the second of	4	.1
syringe cutter			1
Laser	Soft tissue laser		·
Physio dispenser	1 1 1 1 1 1 1 1 1 1 1 1 1 1 1 1 1 1 1 1	1	
with implant kit		•	1
X ray Viewer (Extra	· ·	··· > -	
Oral)	i		<i>2</i> .
Hand scaler Supra	Set of 8	10	
gingiv al j		(()	12
Hand scaler Sub	Set of c	10	
gingiv al		4.0	4 - 7
Set of curettes	Set of 12		٠,
Electro cauttery Kit		1	1
Periodontal		3	4
Surgical		J	4
Kit i			

Rishiral College of Dental Sciences & Research Centre, Gandhi Nagar, Briopai